
ELTON ROAD, WOLVISTON COURT, BILLINGHAM, TS22 5HS









- Extended 'Moore & Cartwright' Built Semi Detached House on A Corner Garden Plot
- Wolviston Court Is Proving Hugely Popular at Present & An Early Viewing Is Well Advised
- Large Rear Garden
- Combi Boiler & UPVC Double Glazing
- Patterned Concrete Driveway & Single Garage
- ▲ 25ft Through Lounge/Dining Room
- Conservatory
- Three Bedrooms
- Eat-In Breakfast Kitchen with High Gloss Units

£195,000











Wolviston Court semi-detached houses are proving to be hugely popular at the moment and this extended three bedroom example certainly won't fail to impress. It has a corner plot rear garden, eat-in breakfast kitchen, utility room, conservatory and garage.

Take a minute to have a little look at what we have found for you here. This nicely decorated, extended 'Moore & Cartwright built semi-detached house will be just so easy to move straight into. It's very pleasantly positioned on a corner plot so has the advantage of a large rear garden. There is parking on the patterned concrete driveway and an integral garage. There is UPVC double glazed windows and gas central heating with combi boiler.

Very briefly, the accommodation comprises entrance hall, through lounge/dining room with a living flame electric fire, conservatory, an eat-in breakfast kitchen and utility room. The first floor has three bedroom and bathroom with a really smart modern white suite.

Tenure - Freehold

Council Tax Band C

TO VIEW: Tel: 01642 955140

10 Town Square, Billingham, TS23 2LY

GROUND FLOOR

ENTRANCE HALL - With composite entrance door and door into the hall.

HALL - With UPVC double glazed door into a spacious hall with staircase to the first floor, woodgrain effect laminate flooring, radiator, meter cupboard, under stairs storage cupboard and access to the garage.

LOUNGE DINER - 7.72m (max) x 3.58m (25'4" (max) x 11'9") With two radiators, living flame electric fire in complementary surround and UPVC French doors opening into

CONSERVATORY - 2.9m x 2.54m (9'6" x 8'4")

With woodgrain effect laminate flooring and UPVC French doors open to the rear garden.

KITCHEN BREAKFAST ROOM - 5.3m x 2.57m (17'5" x 8'5")

Fitted with a range of modern high gloss style wall, drawer, and floor units with complementary marble effect work surface, one and a half bowl sink unit with mixer tap over and a slot in electric cooker with tiled splashback and electric extractor fan over. Radiator, tile effect vinyl flooring and space for a breakfast table.



UTILITY ROOM - 1.8m x 1.68m (5'11" x 5'6")

Fitted with matching units to the kitchen, stainless steel sink with mixer tap over, plumbing for washing machine, and UPVC French door opening to the rear garden.

FIRST FLOOR

LANDING - With airing cupboard housing the Baxi combination boiler and access to the boarded loft via sturdy dropdown ladder.

BEDROOM ONE - 4.34m (14'3") x 3.7m (12'2") into recess alcoves

With rad and built-in wardrobes.

BEDROOM TWO - 3.7m (12'2") into recess x 3.35m (11') (max) With radiator.

BEDROOM THREE - 2.74m x 2.3m (9' x 7'7")

With radiator, built-in bed over bulkhead, built-in shelving units and wardrobe.

BATHROOM - Fitted with a white modern three-piece suite comprising panelled bath with shower over, glass shower screen and mixer tap, vanity sink unit with wash hand basin and mixer tap over, WC, radiator, vinyl flooring and waterproof panelled walls.

EXTERNALLY

GARDENS & GARAGE - The property sits on a corner plot and features a double width block paved driveway leading to a single garage with roller door, power supply and light. Side gate access leads to the good size, enclosed rear garden with a large lawn area, block paved pathway, flagstone patio area, gravelled area to the side, outside tap, and power supply.

AGENTS REF: - MH/LS/BIL220568/09092022

Council Tax Band: C Tenure: Freehold

TO VIEW: Contact our Billingham office on

Tel: 01642 955140










ELTON ROAD, TS22 5HS













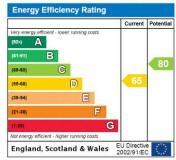








The information provided about this property does not constitute or form part of an offer or contract, nor may be it be regarded as representations. All interested parties must verify accuracy and your solicitor must verify tenure and lease information, fixtures and fittings and, where the property has been recently constructed, extended or converted, that planning/building regulation consents are in place. All dimensions are approximate and quoted for guidance only, as are floor plans which are not to scale, and their accuracy cannot be confirmed. Reference to appliances and/or services does not imply that they are necessarily in working order or fit for the purpose. We offer our clients an optional conveyancing service, through panel conveyancing firms, via MWU and we receive on average a referral fee of one hundred and thirty pounds, only on completion of the sale. If you do use this service, the referral fee is included within the amount that you will be quoted by our suppliers. All quotes will also provide details of referral fees payable.





TO VIEW: Contact our Billingham Office on Tel: 01642955140

10 Town Square, Billingham, TS23 2LY

